STANDARD SPECIFICATIONS


ENGINE: MACK, AI-300A ASET

Horsepower, 300 HP [224 KW] at 1950 Gov. RPM Peak Horsepower, 325 HP [243 kW] at 1700 RPM Max. Torque, 1200 lb/ft [1 627 N•m] at 1300 RPM V-MAC III—Total Vehicle Electronics Air Compressor, 16.5 CFM Alternator, Delco 12V 100A (22SI) Batteries, Three (3) 12V Mack, 650/1950 CCA Air Cleaner, 15" Single Element, Snorkel Intake w/Inline Precleaner Exhaust, Single Vertical w/Rain Cap & Muffler Shield Coolant Protection -10°F Engine Heater 120V 1500W Fan Drive, On-Off Poly-V Fan Belt Extended Service Interval, ESI w/Centri Max w/2 Full-Flo Oil Filters, and 16K Mile Service Interval Flywheel Housing, Aluminum Starter, 12V Delco, Type 450 42MT V-MAC Engine and Transmission Shutdown Protection System

TRANSMISSION: ALLISON, 4500 RDS-5 Speed

5-Speed Automatic Ratios: 4.70 Low–0.76 High TC541 Torque Converter Neutral to Range Inhibit Oil Resistant Mounts Driveline: Meritor 17N HD Main w/Coated Splines

CAB: Low Entry Cab Forward Galvanized Steel LH Standard Drive Position w/RH Operating Position Air Restriction Monitor Air Cleaner Mtd. Cab Lift/Tilt on RH Fender Cigar Lighter Gauges: Dual Air Pressure, Voltmeter, Engine Coolant Temperature, Transmission Temperature, Transmission Oil Level, Hobbs Engine Hourmeter, Engine Oil Pressure, Fuel Level Electronic Speedometer w/Odometer Electronic Tachometer Windshield Protector **Tinted Windshield** Heater w/Integral Defroster High Beam Indicator Light Horns-Air, Twin Trumpet (Mtd. Under Cab) and Elec. Single Tone Identification/Clearance Lights, (7) Marker & Clearance Interior Trim-Color to be the same as Exterior paint Low Air Pressure Indicator Light & Buzzer Mirrors, Exterior-Moto Mirror Package LH & RH Motorized and Heated



- Low Entry Tilt Chassis
- Dual Control, Right-Hand Low Entry Stand-Up Operating Position
- 4-Wheel Truck
- ABS (Anti-Lock Brake System)

STANDARD

ENGINE:	MACK AI-300A ASET 325 HP [243 kW] Peak Horsepower
TRANSMISSION:	ALLISON, 4500 RDS 5-Speed Automatic
FRONT AXLE:	MACK FAW20 20,000 lb. [9 072 kg] Capacity
REAR AXLE:	MACK RA23R 23,000 lb. [10 433 kg] Capacity



Suspension: Multileaf Springs

LE612 CHASSIS

STANDARD SPECIFICATIONS

(Continued)

CAB: continued

Daytime Running Lights Parking Brake Control w/Warning Light Key Start/Shutoff Steering Column, Fixed 5-Way Binding Post for CB Radio Driver Seat—Bostrom Talladegha 910 (Mid Back) w/Black Dupont Covering Rider Seat—Fold-Up MACK, w/Black Dupont Cordura Covering Seat Belts (Orange)/Retractors, Lap & Shoulder for Driver's Seat, Lap for Fold-up Rider's Seat Cab Doors, RH Rear Opening Fold-Up and LH Std. Door w/Roll-Up Window Sun Visor, Interior—Both Sides Turn Signal Switch, Signal Stat 915 Series Front Fender Mud Flaps, 12" Windshield Washers, Electric Wiper Mtd. w/7 gt Reservoir Windshield Wipers Spraque-2-Speed Electric w/Intermittent Feature

FRAME:

WB—Wheelbase—157" [3 988 mm]
LP—Load Platform— 249" [6 325 mm]
CA—Cab to Axle—166.3" (Usable 136.3")
AF—C/L Axles to End of Frame—95.5" [2 462 mm
Frame Rail: 13.38" x 3.25" x .375"
Combined Rating: 23.49 SM, 120,000 PSI Steel; 2,818,800 lb. in. RBM
Wheelbase/Platform: Depends on Sales Package Chosen
Bumper, Channel Type Flush Mounting, Painted Steel
Crossmembers: 0.5" Thick Back-to-Back Plate Type, Back of Cab and Intermediates, Mtd. 0.125"
Below Top of Frame Rail
Towing Device, Front Tow Pin
Without Inside Frame Liner

FUEL TANKS:

70 Gal RH 24" Dia. Steel, Mtd. 5.0" from Top of Frame Rail Filler Neck Screen Fuel Lines, Aeroquip Fire Resistant

FRONT AXLE: MACK, FAW20

20,000 lb [9 072 kg] Capacity Wheels: Steel Disc, 22.5" x 9.0" Hub Piloted 10-Hole Brakes: Meritor Q Plus—Type "S" Cam 16.5" x 6" Hubs, Ferrous Brake Drums, Cast Outboard Slack Adjusters—Automatic Springs: MACK Multileaf 20,000 lb Ground Load Rating Static Load Cushions Steering, Power: w/RH Assist Cylinder Wheel Seals—Oil Tires: 315/80R22.5

REAR AXLE: MACK, RA23R

23,000 lb [10 433 kg] Capacity Axle Carrier—Malleable—CRD203 Suspension—Mack 23,000 lb [10 433 kg] Capacity Multileaf Springs
Brakes—"S" Cam 16.5" x 7" [419 x 178 mm] Meritor "Q-Plus" Brakes w/o Dust Shields Slack Adjusters—Automatic Aux. Spring Brake Chambers, 30/30 Double Diaphragm Type, Mechanical Spring Release; 2 Units,
Wheel Equipment, 22.5" x 8.25" Accuride 10 Hole, 11.25" Bolt Circle, Hub Piloted Steel Disc Wheels Wheel Seals—Oil Tires: 11R22.5 (duals)

AIR/BRAKE:

ABS (Anti-Lock Brake System) Work Brake Air Dryer—Heated Air Reservoirs, Relocation—Inboard and Under Rail Automatic Drain Valve—Heated Bendix Switches and Valve Where Possible

ELECTRICAL:

Backup Alarm, Preco Model 1059
Battery Disconnect Switch, Flaming River Industries "Big Switch"
Battery Disconnect Indicator Light Near Battery Box
Battery Box, Painted Steel w/Tether Device, mtd. 6.5" From Top of Frame Rail Behind LH Fender
HD Back-Up Switch Relay
Electrical Circuit Package, Automatic Reset Circuit Breakers
Body Power Cable HD w/1 Junction Box at End of Frame and 1 Junction Box Outside LH Frame Rail BOC
Electrical Schematic
Transistorized Flasher
Headlamps, Halogen—Single Round without Rear Lighting

PAINT:

Cab, Fenders Color, MACK White (High Gloss) Polyurethane Base Coat Chassis Running Gear: Color, MACK Black (Urethane) Rims: Color, Pre Painted White by Accuride

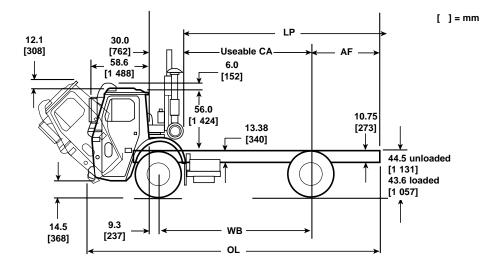
PTO/SPECIAL/ADDITIONAL EQUIPMENT:

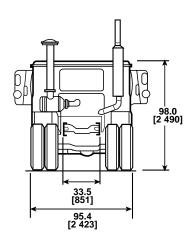
Crankshaft Adapter, 1350 Series Flange Provisions for Front Mounted Pump

WEIGHT:

Front:	11,052
Rear:	3,684
TOTAL:	14,736

CHASSIS SPECIFICATIONS





CHASSIS

Wheelbases are available from 98" to 255" LP are available from 128" to 320" See MACKTRAQ for all available combinations

AVAILABLE DRIVELINE COMPONENTS

ENGINES			
MODEL *HORSEPOWER @ GOV'D. R			
MACK			
AI-300A ASET IEGR	300 HP [224 kW] @ 1950 325 HP [243 kW] @ 1700		
AI-350 ASET IEGR	350 HP [261 kW] @ 1950 350 HP [261 kW] @ 1600-1950		

*Italics = Peak horsepower other than gov'd. RPM

TRANSMISSIONS				
MODEL	SPEEDS	RATIOS (LOW/HIGH)		
ALLISON				
4500 RDS	5	4.70/0.76		
4500 RDS	6	4.70/0.67		
4500 RDS R	5	4.70/0.76		
4500 RDS R	6	4.70/0.67		

AXLES				
CAPACITY	MAKE	MODEL		
FRONT AXLES				
20,000 lb. [9 072 kg]	MACK	FAW20		
SINGLE REAR AXLES				
23,000 lb. [10 433 kg]	MACK	RA23R		
	MERITOR	RS23-186		
30,000 lb. [13 608 kg]	MERITOR	RS30-185		
	DANA SPICER	30105S/30055P		



OPTIONAL EQUIPMENT

OTHER OPTIONAL EQUIPMENT:

Aluminum Hubs Chassis Keyed Alike Convex Mirrors Electrical Circuits, Specialized 1/4" Inside Frame Reinforcement Gauge Options: Metric Hydraulic Pump (Muncie), w/o Driveline Interwheel Power Divider Radio Options, Stereo/Cassette Skid Plate Synthetic Lubricants Wheel Equipment: Spoke or Aluminum Disc

OTHER COMPONENT OPTIONS MAY BE AVAILABLE UPON REQUEST