















INSPIRED

BOLD

GRACEFUL

INTELLIGENT

PRODUCTIVE

CONNECTED

TECHNOLOGY DRIVEN AND INDUSTRY-LEADING AERODYNAMICS.

Kenworth T680. Fusing precision-optimized aerodynamics with luxury, intelligent technology and quality. The Kenworth T680 could change the way you do business. The way you reward drivers. The way you save money on fuel you don't put in the tank. And, moving forward, the way you measure your investment in heavy duty trucks. • Let your journey begin.









INSPIRED

BOLD

GRACEFUL

INTELLIGENT

PRODUCTIVE

THE CUTTING EDGE JUST GOT A WHOLE LOT SHARPER.

The T680 makes a statement inside and out. Its flowing lines have been precision honed through exhaustive design testing to perfect airflow efficiency. The shape is boldly aerodynamic. Inside that sleek exterior is a control center that will make the heart of professional drivers beat just a little faster.

CONNECTED

















AS BEAUTIFUL AS THIS TRUCK IS, IT'S EVEN MORE SATISFYING TO DRIVE.

While there will always be a difference between driving for pleasure and driving for a living, the T680 makes the distinction barely noticeable. Its sweeping exterior lines shelter a worldclass cabin reminiscent of fine automobiles where groundbreaking technology enhances tradition. Space, elegant design, fine craftsmanship and an abundance of luxury details define the environment. Interior systems fit the driver fusing feel and sense of control with true ergonomic comfort. INSPIRED

BOLD

GRACEFUL

INTELLIGENT

PRODUCTIVE

CONNECTED



The Kenworth T680 is the ultimate driver's truck. Offering a spacious, modern and elegant interior with configurable options that personalize – and heighten – the driving experience. As you can see, it's also a great place to work or just relax. With enough room to move around and stretch out in style. Offering a myriad of home-like amenities that bring an extra measure of comfort. Also serving as your office on the road. Note the rotating table that provides a stable surface – accessible from bunk and/or passenger seat – for dining and paperwork.









Open the door on a T680 and you'll notice a marked difference in how Kenworth defines comfort. The door pad, for example, presents a soft, durable, low-gloss finish and the look of fine hand craftsmanship. Robust and extraordinarily strong, the door is triple sealed against the elements and road noise.



Sturdy work/ dining table swivels for easy access from bunk or passenger seat (which rotates 180 degrees).



Spacious cupboard above the microwave with on-top organizer for keys, cell phone and other necessities; handhold cubby for stable access to upper bunk.



TV wall mount for flat screen monitors up to 23 inches; extends and revolves for viewing from anywhere.



Large capacity, drawer-style refrigerator/freezer mounted at mid-level for wide open access without bending over.



Upper storage unit includes a tie-down to accommodate your microwave; inverter optional.



Deep, under-wardrobe cabinet shown with optional door; easily removable for added convenience.

INTERIOR COLORS AND OPTIONS

The T680 is available in two interior trim levels, the Vantage and the Diamond VIT. Both are available in either Slate Gray or Tan and come with three colors of vinyl plus a complementary trim color.



Diamond VIT Interior





Interior Vinyl



Slate Gray

Tan



Dark Tan



Smoked Rosewood - Diamond VIT Bright Gyro Wave - Vantage



Bastogne Burl - Diamond VIT

Dark Gyro Wave - Vantage







Dark Gray Carpet

Dark Tan Carpet



Dark Tan Rubber Mat











Trim Colors

KENWORTH SEATS


As a true driver's truck, the T680 offers The World's Best seating arrangements – superior in comfort, adjustability, ride suspension and personal climate control. Upholstery choices include durable vinyl, cloth, Ultraleather and premium leather coverings.

Key Featur	es and Options*		
	Feature	Benefit	
Advanced Suspension	Micro Adjustable Damping	Set exactly the ride feel you want.	
	Suspension Travel Protection Zone	Avoid harsh bump stops felt with other seats.	
	Base Extension with Independent Full Tilt	Optimize both leg comfort and recline angle.	
	Weight Compensating Auto Level and Memory	No need to readjust for different size drivers.	
	Height Independent Adjustability	Maximum comfort at all heights.	
	Upper Back Adjustability	An OEM industry first providing spine-matching contouring.	
	Adjustable Side Bolsters	Customizable side-to-side support.	
Climate	Heating	Warmth in the winter.	
	Cooling	Cooling comfort in the summer.	
Longevity	Replaceable Cushions	Keep your seats looking new without extra cost.	

Extensive Adjustability and Outstanding Comfort Features



Seat Covering Options



* Not all options available with all seat trim levels Ultraleather Is a Registered Trademark of Ultrafabrics LLC.







INSPIRED

BOLD

GRACEFUL

INTELLIGENT

PRODUCTIVE

CONNECTED

A TRUCK THIS ADVANCED COULD TAKE YOU PLACES YOU'VE NEVER BEEN.

The T680 employs a suite of ingenious technologies and design features that elevate the driving experience to new heights of safety, efficiency and satisfaction. These intelligent support systems empower the driver to make better, more informed decisions, remain connected 24/7, and dial in the perfect work environment. At the end of the day, this is all about helping the driver feel less fatigued and more fulfilled.



REAL TIME INFORMATION FOR MAXIMUM PERFORMANCE

To drive a truck efficiently, you need real-time information – especially true today when drivers must track fuel, vehicle and safety systems performance on the go. But good information isn't the only thing the new Kenworth Driver Performance Center offers. The quality, clarity and visual interest of the presentation also means a lot when you're focused on the road. The 5 inch full color, high resolution screen is an industry first – and so much easier on the eyes. At a glance, it tells you everything you need to know about operating in the sweet spot between performance and efficiency. Truck diagnostics and performance indicators pop up to alert the driver. Trip details and multi-route comparisons allow them to maximize performance every day. Beautiful.



KENWORTH

NavPlus

Kenworth NavPlus, beautifully integrated into the dash of your T680, presents cutting-edge telematics, navigation, diagnostics and business system features at the touch of the 7-inch, high-resolution color screen. Among it's many productivity tools, NavPlus integrates wireless, hands-free phoning with seamless coverage coast to coast.



1.0; (*) 1.0; (

NavPlus is the first system in the industry to offer optimized routes customized to your truck parameters and your load.



NavPlus audio features AM/FM/ Weather bands, Sirius satellite capability, CD player, USB port, auxiliary MP3 player hookup and Bluetooth-capable wireless audio streaming.



Virtual gauges provide real-time information on truck operation. Oil and transmission temperatures, manifold boost, present and average fuel economy, DPF status and engine torque come pre-loaded.



Pair your compatible Bluetooth phone with Bluetooth-capable NavPlus – which includes a built-in microphone and speaker – to talk hands-free.









The PACCAR MX engine brings a new level of innovation through industry-leading quality, exceptional reliability and proven performance. For more than 50 years, PACCAR has delivered over 1 million engines globally providing innovative solutions and an unwavering commitment to superior customer service and support. The MX is designed to meet the demands of virtually any application.





The PACCAR by Eaton UltraShift® PLUS automated transmission offers true product integration with proprietary calibrations that match shift parameters precisely to the PACCAR MX engine. This seamless communication between engine and transmission makes it easier and less fatiguing for drivers to keep the truck operating at peak efficiency – maximizing performance and fuel economy.

Ratings

Peak Torque Ib-ft @ rpm	
1,450 @ 1,100	
1,450 @ 1,100	
1,550@ 1,100	
1,550/1,750 @ 1,100*	
1,650 @ 1,100	
1,650 @ 1,100	

*Multi Torque Rating

Specifications

Horsepower	380—485 нр		
Bore x Stroke (mm)	130 x 162		
Peak Torque	1,450-1,750 lb-ft		
Governed Speed	2,200 rpm		
B10 Design Life	1,000,000 Miles		
Clutch Engagement Torque**	860—964 lb-ft		
Number of Cylinders	6		
Oil System Capacity	42 U.S. quarts	42 U.S. quarts	
Dry Weight	2,640 lb		

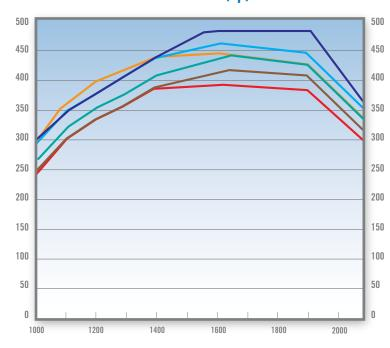
Base Warranty: 2 Years/250,000 Miles***

** Determined by Engine Horsepower and Idle Setting *** Extended Protection Plans Available

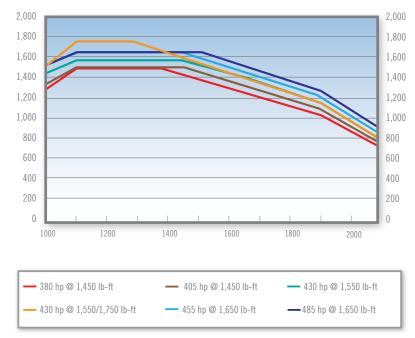
Maintenance Intervals

Maintenance Item	Miles/Kilometers	Hours	Months
Oil and Filter [†]	40,000 мі	1,200	12
	64,000 км		
Primary Fuel Filter [†]	40,000 мі	1,200	12
	64,000 км		
Secondary Fuel Filter	40,000 мі	1,200	12
	64,000 км		
Overhead Adjustment ‡	160,000 мі	4,800	
	256,000 км		
DEF Filter	200,000 мі	4,500	
	320,000 км		

 † Normal Duty – Line Haul ‡ Required Initial Adjustment at First Service



MX Torque (LB-FT)



MX Power (hp)









BOLD

INSPIRED

GRACEFUL

INTELLIGENT

WHEN IT COMES TO MAINTENANCE, GOOD DESIGN SAVES YOU MONEY BY SAVING TIME.

Great design makes you money by helping you stay on the road logging revenue miles. That subtle distinction will make a big difference to your operation. Another reason Kenworth is such a good decision. Durable state-of-the-art materials, reliable long-lived components with less frequent service intervals and easier-to repair innovative engineering combine to make the T680 perhaps the most productive truck you've ever owned.

CONNECTED

EASY TO OWN, EASY TO MAINTAIN

From bumper to rear crossmember, the T680 has been specifically engineered to spend more time up and running and, when service is necessary, less time standing still.



The three-piece hood is lighter and easier, less expensive to repair. An innovative hood assist makes opening and closing almost effortless.



A curved two-piece bumper enables you to replace only the damaged section and can be ordered in an in-mold-color version that you never have to repaint.



Fairings are made from an extremely durable, textured in-mold-color Thermoplastic Olefin that has been designed for a long life without repainting.



Convenient fairing access doors make getting to the batteries or tool box a simple matter. No tools required.



The T680 has been designed for maximum visibility. The large panoramic one-piece windshield combines with Kenworth-signature DayLite® doors and a forward-sloping dash to dramatically expand the driver's field of vision.



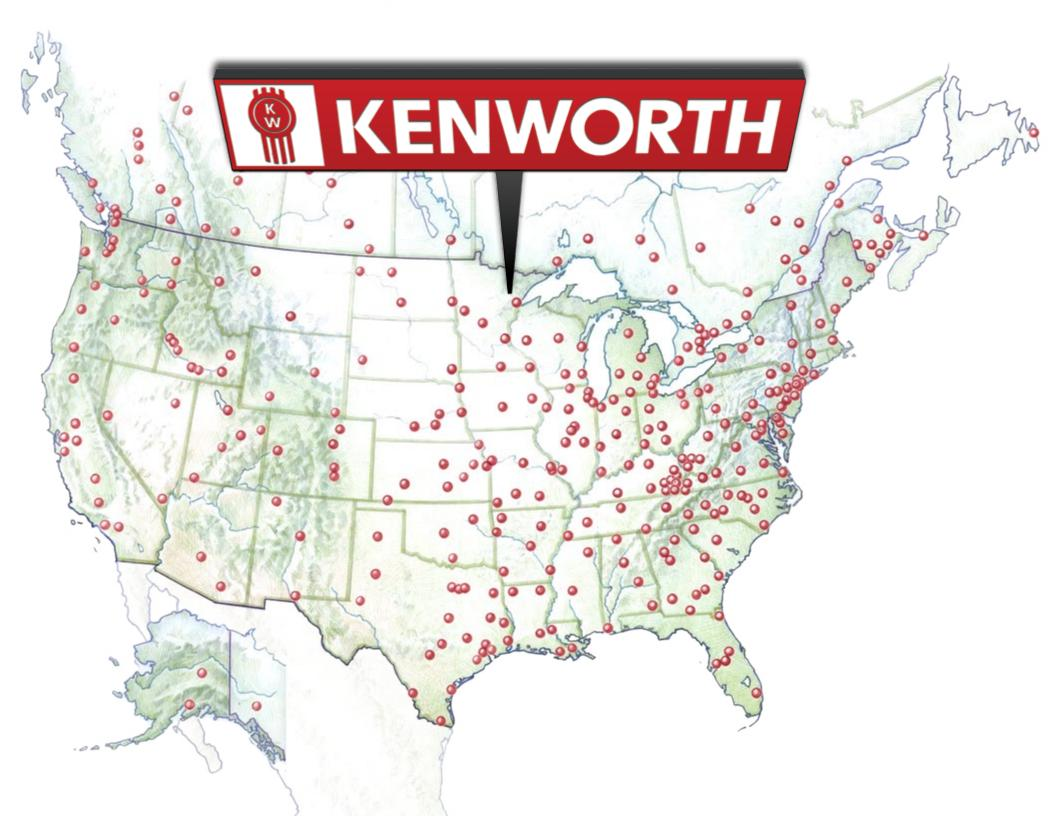
The passenger-side look down mirror has been enlarged 87%.



Robust aerodynamic side mirrors are cowl mounted for better stability and located further forward and lower to optimize rearward visibility. The convex portion is 37% larger than Kenworth's standard convex mirror design.



Strategically mounted on the hood, the T680's aero convex mirrors provide greater rear visibility.









IN A 24/7 WORLD WHERE CUSTOMERS RIGHTFULLY EXPECT TO HAVE IT ALL,

We're in this together. From the moment you put your new T680 to work, Kenworth and its

extensive dealer network – with 320 locations throughout North America – are standing by. You

will never be far away from expert parts and service support. And you can count on 24/7 roadside

assistance (1-800-KW-ASSIST) for as long as you own your Kenworth. Trust your Kenworth network

to be there, to be smart, to have your best interests at heart and to be quick about it, whatever it is.

YOU NEED YOUR NETWORK MORE THAN EVER BEFORE.

INSPIRED

BOLD

GRACEFUL

INTELLIGENT

PRODUCTIVE

CONNECTED









ENJOY THE JOURNEY.

An investment in the Kenworth T680 pays off in greater fuel economy, driver retention, productivity and excellent resale value. You also gain the pure pleasure of putting your name on the door of a truck that commands attention wherever it goes. Whether you purchase or lease, in the long run you will be glad you own The World's Best.

LET YOUR JOURNEY BEGIN!

BOLD

INSPIRED

GRACEFUL

INTELLIGENT

PRODUCTIVE

CONNECTED

Note: Photography and illustrations in this brochure may depict optional equipment. All equipment and specifications shown in this brochure are subject to change without notice. Please consult with your Kenworth dealer at the time of ordering for actual standard and optional equipment.



Scan the code to learn more about the Kenworth T680. Get the free mobile app at

Follow us on:



A PACCAR COMPANY

KENWORTH TRUCK COMPANY

P.O. Box 1000

Kirkland, Washington 98083-1000

(425) 828-5000

CANADIAN KENWORTH COMPANY

6711 Mississauga Road, Suite 500

Mississauga, Ontario L5N 4J8

(905) 858-7000

www.kenworth.com

T680/12



The minute you take delivery of your Kenworth, you gain 24/7 access to one of the most extensive and reliable parts and service organizations in the trucking industry. People who know your truck inside out and can show



you how to lower operating expenses, maximize uptime, optimize truck performance and profit from your investment. Comprehensive preventive maintenance programs, expedited servicing, complimentary roadside assistance and cost management service cards are among the valuable programs available through Kenworth PremierCare[®].



Perhaps you'd prefer to focus your attention and resources on your core business, save interest expense and improve cash flow. PacLease offers a number of truck rental and leasing programs that can be tailored to fit your operating requirements precisely. www.paclease.com

Start with a lender who understands your business. PACCAR Financial has served owner-operators and fleets for over 40 years, matching individual requirements with customized financing packages at attractive and competitive



rates. Financing and insuring your new truck has never been this easy. www.paccarfinancial.com